

IMS Capital **Defensive Income portfolio**

Quarterly update - October 2020

Portfolio Manager



James Kempster Manager since September 2019

Portfolio objective

To provide a stable level of income and protect the nominal capital invested.

Investment approach

The objective is achieved by using a cautious investment approach primarily focused on UK government and corporate bonds, with limited exposure to equities. The performance of all the funds in the portfolio is constantly monitored and formally reviewed on a quarterly basis by an investment committee.

Portfolio manager's commentary

The portfolio was broadly flat over the quarter as some positive performance in global equities was undermined by returns on the UK allocation. The challenge continues to be balancing the capital return of the portfolio with its primary mandate to create a natural income and some holdings were able to achieve the latter while struggling with the former.

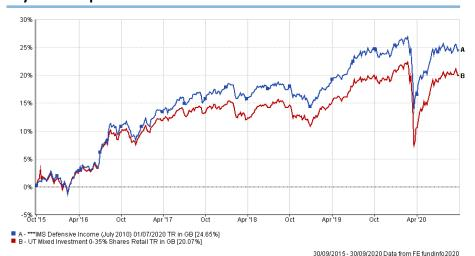
In this respect, the yield on the portfolios has fallen again slightly as a result of companies which have cut or cancelled their dividends. It appears that this trend is beginning to turn with firms paying "catch up" dividends where they took a safety first approach earlier in the year. However, with central banks appearing set on ultra low interest rates for at least the next few years, bond yields are likely to remain low for some time.

The main change this quarter is the removal of the Threadneedle Property fund which we have replaced with an uncorrelated absolute return fund which has an income focus. Full details of the changes being recommended are outlined on the Fund Changes summary which is available on our website.

Indicative risk rating



5 year fund performance versus benchmark



Top 10 Holdings

L&G - All Stocks Gilt Index	12%
Royal London - Corporate Bond	9%
Royal London - Short Duration Credit	9%
ASI - Sterling Money Market	8%
L&G - Cash Trust	8%
Vanguard - FTSE UK Equity Income Index	7%
Blackrock - Corporate Bond	6%
M&G - Global Macro Bond	5%
Marlborough - Global Bonds	5%
Fidelity - Extra Income	4%

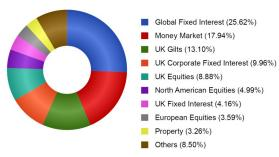


IMS Capital

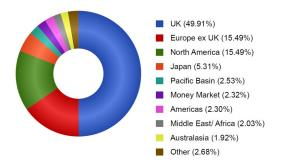
Defensive Income portfolio

Quarterly update - October 2020

Asset allocation



Regional breakdown



Important notes

All data are to 30.09.2020. Any fund performance data include explicit (OCF) and implicit (ongoing) fund manager charges but do not include platform, adviser or investment management fees. Full details will be outlined in your product provider illustration. For further information please contact your financial adviser.

Past performance is not a guide to future performance. The value of investments and any income from them may fall as well as rise; you may get back less than the amount invested. Higher volatility investments are subject to sudden and large falls in value and could result in a loss equal to the sum invested. Certain investments (e.g. property) are not readily realisable and investors may experience difficulty in realising the investment or in obtaining reliable information on the value or associated risks. Changes in rates of exchange may have an adverse effect on the value, price or income of investments denominated in currencies other than Sterling.

This document has been prepared and published by IMS Capital, a trading style of Compass Wealth Management Consultants Ltd, Active Financial Partners Ltd, and AE Financial Services Ltd which are authorised and regulated by the Financial Conduct Authority.

The information and opinions contained herein are based upon sources believed by IMS Capital to be reliable, but which may not have been independently verified and no guarantees, representations or warranties are made as to its accuracy, completeness or suitability for any purpose. Any opinion or estimate expressed in this publication is IMS Capital's current opinion as of the date of this publication and is subject to change without notice. Any references to the impact of taxation are made in the context of current legislation and may not be valid should levels and /or bases of taxation change. This document is not intended as an offer or solicitation for the purchase or sale of any investment or any other action. No personal recommendation is being made to you; the securities referred to may not be suitable for you and this material should not be relied upon in substitution for the exercise of independent judgment or seeking independent advice. IMS Capital will not be liable for any direct or indirect damages, including lost profits, arising in any way from the information contained in this material. This material is for the use of intended recipients only and is not directed at you if IMS Capital is prohibited or restricted by any legislation or regulation in any jurisdiction from making it available to you. This document is being supplied to you solely for your information and may not be re -produced, re-distributed or passed to any other person or published in whole or in part for any purpose. The material in this document is not intended for distribution or use outside of the United Kingdom.

Key Investor Information Disclosure Documents (KIIDs) or Key Information Documents (KIDs) for the underlying funds can be found on our website: www.imscapital.co.uk/kiid.

Key facts

Ongoing charge figure 0.92% ISA qualification Yes Twelve month historical yield 2.82% Volatility* 4.85 (Benchmark 5.76) Sharpe ratio** 0.00 (Benchmark 0.00)

*Volatility measures how much an investment deviates from its average over a period.

**The Sharpe Ratio measures the trade-off between risk and return.

The ongoing charge figure above represents the average fund charge across the range of available platforms and does not include adviser or platform fees. Full details of all charges will be outlined in your product provider illustration. For further information please contact your financial adviser.

Please note that any performance figures quoted are based on the underlying assets held during the dates specified and therefore they will not necessarily match the returns which are experienced bν end investors. Alternative asset selections to those overleaf are occasionally necessary. As such, this factsheet should be used in conjunction with the relevant Fund Change and Fund List documents.

All assets are held via the platform selected. All transactions will be made within a reasonable time from receipt and IMS is not responsible for any delays where there are unforeseen issues with third party providers.

5 Lancer House Hussar Court, Westside View Waterlooville, Hampshire PO7 7SE

> Tel: +44 2392 239800 Fax:+44 2392 263432

Email: info@imscapital.co.uk