

IMS Capital Growth portfolio

Quarterly update - February 2021

Portfolio Manager



James Kempster Manager since July 2010

Portfolio objective

To provide a long-term capital return in excess of the Flexible Investment sector.

Investment approach

The objective is achieved by using a diverse investment approach across a variety of geographical regions and industrial sectors, exchanging a higher level of risk with the potential for a greater rate of return. The performance of all funds in the portfolio is constantly monitored and formally reviewed on a quarterly basis by an investment committee.

Portfolio manager's commentary

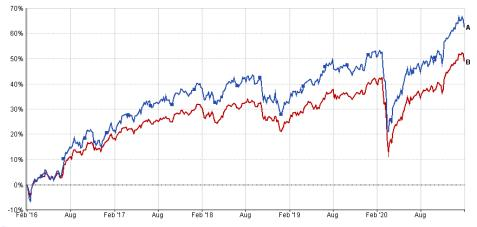
Performance in the four months since the last review was 8.4%, supported by strong returns from both Emerging Markets as well UK equities. The return to popularity of assets in the UK such as Equity Income marks a change from most of 2020 when they lagged behind high growth stocks in regions like the US. These previously unfashionable assets are now seen as offering greater growth potential and illustrate the benefit of holding a diverse range of holdings across the portfolio.

For this review we have selectively reduced our positions in Global Bonds and Gilts with a preference for Emerging Market Bonds and Global Inflation Linked Bonds. These minor asset allocation changes are complemented at a fund level by the introduction of two new holdings. Both of these changes have been made with the intention of increasing the diversification of the portfolio. Full details of the changes being recommended are outlined on the Fund Changes summary which is available on our website.

Indicative risk rating



5 year fund performance versus benchmark



Top 10 Holdings

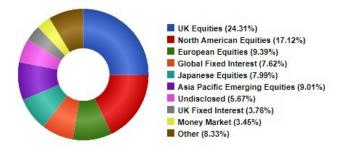
Liontrust - Special Situations	8%
Aviva Investors - Multi-Strategy	6%
Target Return	070
Fidelity - Emerging Markets	6%
Fundsmith - Equity	6%
Jupiter - European	6%
Rathbone - Income	6%
Schroder - Recovery	6%
Allianz - Strategic Bond	6%
Baillie Gifford - Japanese	5%
HSBC - American Index	5%



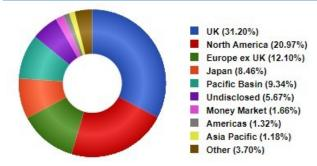
IMS Capital Growth portfolio

Quarterly update - February 2021

Asset allocation



Regional breakdown



Important notes

All data are to 31.01.2021. Any fund performance data include explicit (OCF) and implicit (ongoing) fund manager charges but do not include platform, adviser or investment management fees. Full details will be outlined in your product provider illustration. For further information please contact your financial adviser.

Past performance is not a guide to future performance. The value of investments and any income from them may fall as well as rise; you may get back less than the amount invested. Higher volatility investments are subject to sudden and large falls in value and could result in a loss equal to the sum invested. Certain investments (e.g. property) are not readily realisable and investors may experience difficulty in realising the investment or in obtaining reliable information on the value or associated risks. Changes in rates of exchange may have an adverse effect on the value, price or income of investments denominated in currencies other than Sterling.

This document has been prepared and published by IMS Capital, a trading style of Compass Wealth Management Consultants Ltd, Active Financial Partners Ltd, AE Financial Services Ltd and Argentis Financial Planning Ltd which are authorised and regulated by the Financial Conduct Authority.

The information and opinions contained herein are based upon sources believed by IMS Capital to be reliable, but which may not have been independently verified and no guarantees, representations or warranties are made as to its accuracy, completeness or suitability for any purpose. Any opinion or estimate expressed in this publication is IMS Capital's current opinion as of the date of this publication and is subject to change without notice. Any references to the impact of taxation are made in the context of current legislation and may not be valid should levels and /or bases of taxation change. This document is not intended as an offer or solicitation for the purchase or sale of any investment or any other action. No personal recommendation is being made to you; the securities referred to may not be suitable for you and this material should not be relied upon in substitution for the exercise of independent judgment or seeking independent advice. IMS Capital will not be liable for any direct or indirect damages, including lost profits, arising in any way from the information contained in this material. This material is for the use of intended recipients only and is not directed at you if IMS Capital is prohibited or restricted by any legislation or regulation in any jurisdiction from making it available to you. This document is being supplied to you solely for your information and may not be re -produced, re-distributed or passed to any other person or published in whole or in part for any purpose. The material in this document is not intended for distribution or use outside of the United Kingdom.

Key Investor Information Disclosure Documents (KIIDs) or Key Information Documents (KIDs) for the underlying funds can be found on our website: www.imscapital.co.uk/kiid.

Key facts

Ongoing charge figure 1.33% ISA qualification Yes Twelve month historical yield 1.72% Volatility* 10.97 (Benchmark 10.8) Sharpe ratio** 0.05 (Benchmark 0.00)

*Volatility measures how much an investment deviates from its average over a period.

**The Sharpe Ratio measures the trade-off between risk and return.

The ongoing charge figure above represents the average fund charge across the range of available platforms and does not include adviser or platform fees. Full details of all charges will be outlined in your product provider illustration. For further information please contact your financial adviser.

Please note that any performance figures quoted are based on the underlying assets held during the dates specified and therefore they will not necessarily match the returns which are experienced by end investors. Alternative asset selections those shown overleaf occasionally necessary. As such, this should factsheet be used conjunction with the relevant Fund Change and Fund List documents.

All assets are held via the platform selected. All transactions will be made within a reasonable time from receipt and IMS is not responsible for any delays where there are unforeseen issues with third party providers.

5 Lancer House Hussar Court, Westside View Waterlooville, Hampshire PO7 7SE

> Tel: +44 2392 239800 Fax:+44 2392 263432

Email: info@imscapital.co.uk